

Estrella Mountain Ranch Master Plan- Goodyear AZ

Fully improved commercial site



<u>Location</u>: SW Corner of Elliot Rd & San Miguel Dr, Goodyear AZ.

Zoning: PAD commercial, City of Goodyear

Size: +/- 5.99 acres

Utilities: At the intersection

Price: \$3,126,480 (\$12/S.F.)

Comments:

- Retail, medical and office potential
- 2023 Average household incomes from a one mile to a 10 mile radius range from \$111,000 to \$135,000
- Conceptual senior care site plans contemplates 68 to 72 units see package.
- 214,000 population within a 10 mile radius-2023 data
- limited supply of commercial sites in Estrella
- Easy access from both arterials

Insight Land & Investments 7400 E McDonald Dr, Ste 121 Scottsdale, Arizona 85250 602.385.1535

www.insightland.com

All information furnished regarding property for sale, rental or financing is from sources deemed reliable, but ho warranty or representation is made to the accuracy thereof and same is subject to errors, omissions, change of price, rental or other conditions prior to sale, lease or financing or withdrawal without notice. No liability of any kind is to be imposed on the broker herein.


Mike Allen

Direct: 602.385.1513 mallen@insightland.com



Estrella Mountain Ranch Master Plan- Goodyear AZ

Fully improved commercial site



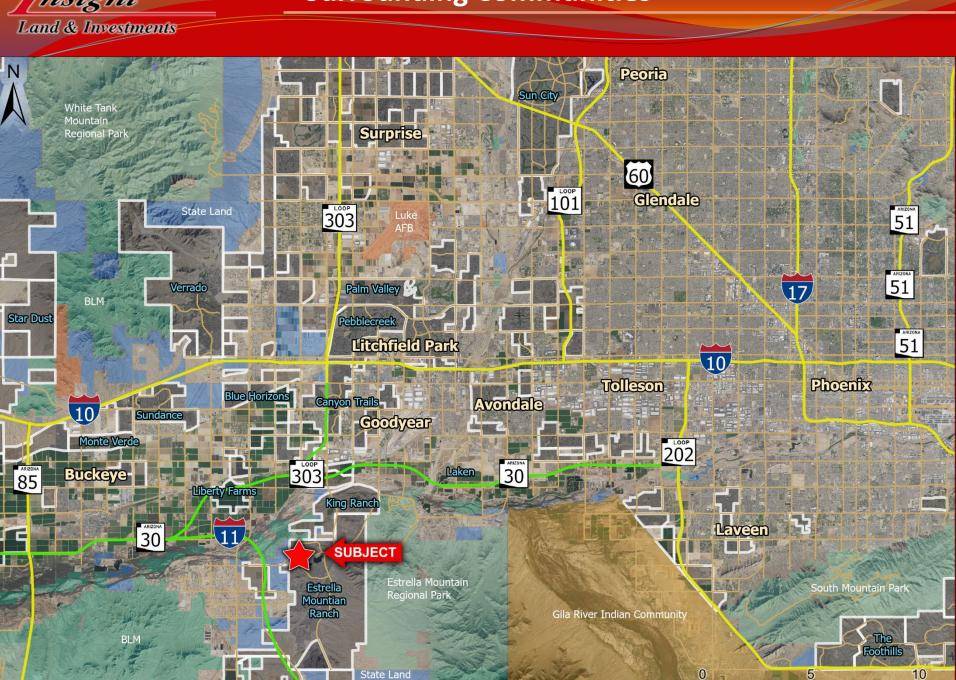
At the foothills of the Estrella mountains originally opened to the public in 1988 Estrella Mountain Ranch is now home to 8,000 families. This West Valley master-planned community contains Single family homes, commercial and office developments as well as 5 schools from elementary to high school .Estrella amenities include the award-winning Nicklaus Design course at the Golf Club of Estrella, multiple Residents' Clubs, resort-style pools and a waterpark, 72 acres of lakes, 65-plus miles of paths and trails, the Yacht Club of Estrella, a community welcome center, and more than 50 neighborhood parks. As of August of 2023 the medium sales price of a home in the community is \$497,000 and the new homes range in price from \$332,000 to \$1.8 million for an estate home in one of the 5 custom home communities.





[[nsight]

Surrounding Communities



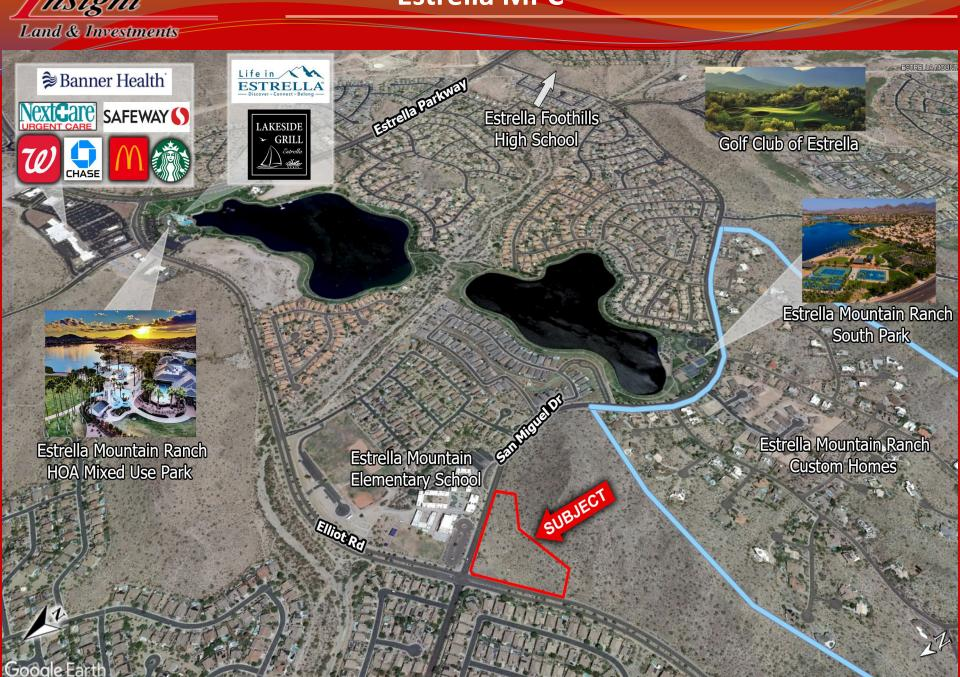


Estrella MPC

Land & Investments Cotton Ln MC85 King Ranch Beloat Rd SAFEWAY () Estrella Mountain Estrella Regional Park Mountain Elliot Rd Ranch Southwest Desert Estates San Miguel Dr Carver Rd State Land Narramore Rd Arlington Rd



Estrella MPC





Land & Investments









Age and Income Summary Profile

2010-2020 Census, 2023 Estimates with 2028 Projections
Calculated using Weighted Block Centroid from Block Groups
© 2023, Sites USA, Chandler, Arizona, 480-491-1112 Demographic Source: Applied Geographic Solution



Lat/Lon: 33.3537/-112.4449

Goodyear, AZ 85338			3 mi rac				40-1-4	u
Elliot Rd & San Miguel Dr	1 mi rac	1 mi radius		dius	5 mi radius		10 mi radius	
Population				1				
Estimated Population (2023)	5,260		17,232		29,095		214,950	- 1
Projected Population (2028)	5,673		19,016		32,729		239,073	
Estimated Annual Growth (2020 to 2023)	2	11-	1,032	2.196	1,791	2.296	10,339	1.796
Historical Annual Growth (2010 to 2020)	1,147	2.8%	5,520	5.296	10,809	6.696	63,549	4.596
Median Age (2023)	41.2		39.6	11111	38.4	10000	34.2	
Households							200	
Estimated Households (2023)	1,816		5,831		9,871		68,756	- 1
Projected Households (2028)	2,032		6,687		11,543		79,281	
Age (2023)							747.1	
Age Under 5 Years	245	4.796	869	5.096	1,494	5.196	13,875	6.5%
Age 5 to 9 Years	352	6.796	1,184	6.996	1,907	6.696	15,583	7.296
Age 10 to 14 Years	412	7.8%	1,366	7.9%	2,250	7.796	16,724	7.8%
Age 15 to 19 Years	366	6.9%	1,183	6.9%	2,069	7.196	15,721	7.396
Age 20 to 24 Years	194	3.796	672	3.996	1,332	4.696	13,756	6.496
Age 25 to 34 Years	489	9.3%	1,832	10.6%	3,610	12.496	33,386	15.596
Age 35 to 44 Years	827	15.7%	2,759	16.0%	4,411	15.296	30,458	14.296
Age 45 to 54 Years	802	15.2%	2,566	14.9%	4,175	14.496	25,344	11.896
Age 55 to 64 Years	751	14.396	2,461	14.3%	3,957	13.696	24,033	11.296
Age 65 to 74 Years	568	10.8%	1,614	9.4%	2,597	8.996	17,714	8.296
Age 75 to 84 Years	203	3.9%	583	3.496	1,027	3.596	6,669	3.196
Age 85 Years or More	50	1.096	144	0.8%	266	0.996	1,688	0.8%
Occupation (2010)								
White Collar	1,591	64.196	5,283	66.096	8,334	60.396	61,916	58.8%
Blue Collar	891	35.9%	2,717	34.0%	5,494	39.7%	43,403	41.2%
Income (2023)	100 G G G				1000000			
Estimated Per Capita Income	\$44,136		\$45,896		\$43,112		\$35,875	- 1
Estimated Median Household Income	\$115,225		\$121,311		\$107,536		\$90,351	- (
Estimated Average Household Income	\$127,852		\$135,633		\$127,069		\$111,156	- 1
Estimated Average Family Income	\$138,363		\$139,953		\$132,318		\$118,525	
Home Values (2023)								
Owner-Occupied Median Home Value	\$369,455	123	\$377,902	17.00	\$371.618		\$351,040	

Con



All information furnished regarding property for sale, rental or financing is from sources deemed reliable, but no warranty or representation is made to the accuracy thereof and same is subject to errors, omissions, change of price, rental or other conditions prior to sale, lease or financing or withdrawal without notice. No liability of any kind is to be imposed on the broker herein.



SCHEMATIC SITE LAYOUT

Conceptual Building Elevations



All information furnished regarding property for sale, rental or financing is from sources deemed reliable, but no warranty or representation is made to the accuracy thereof and same is subject to errors, omissions, change of price, rental or other conditions prior to sale, lease or financing or withdrawal without notice. No liability of any kind is to be imposed on the broker herein.

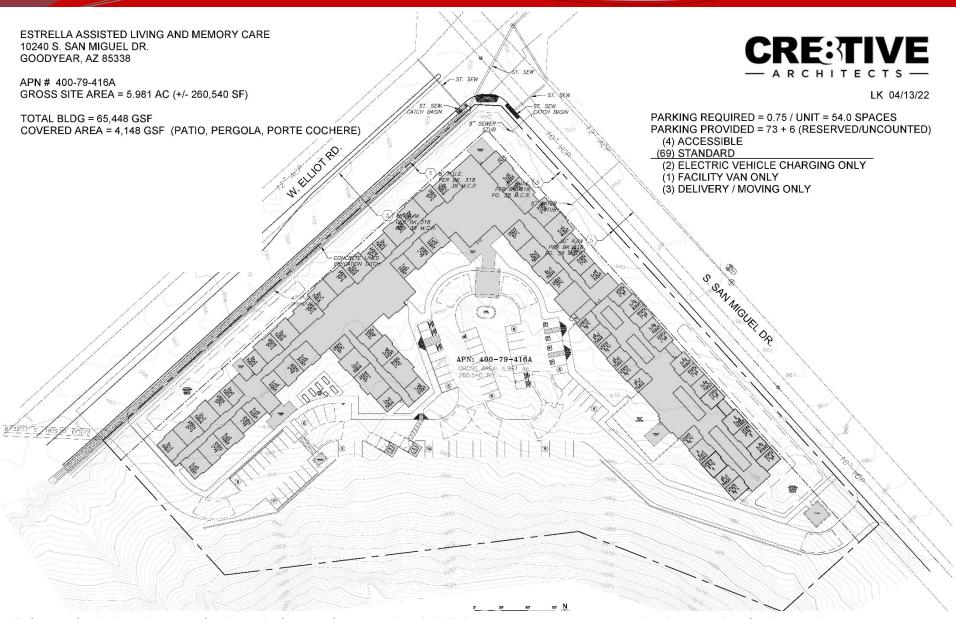


Conceptual Building Elevations



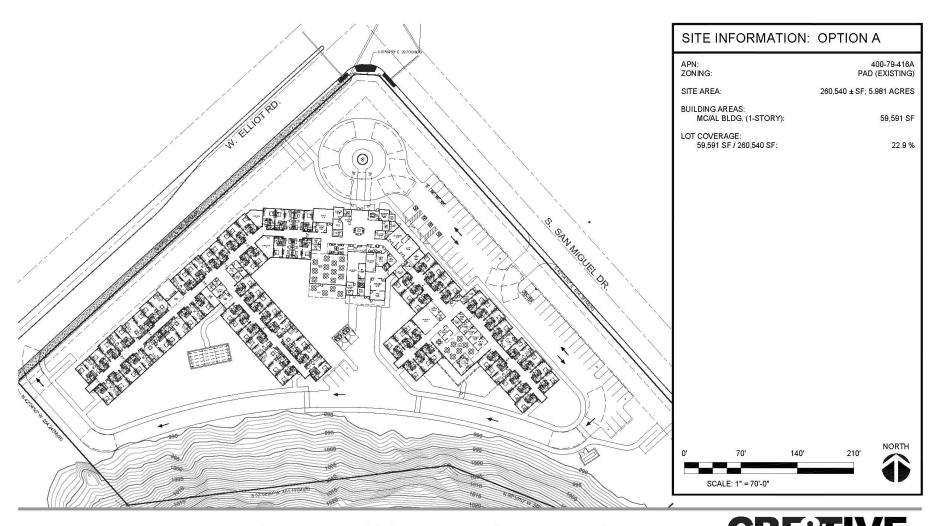


Land & Investments



All information furnished regarding property for sale, rental or financing is from sources deemed reliable, but no warranty or representation is made to the accuracy thereof and same is subject to errors, omissions, change of price, rental or other conditions prior to sale, lease or financing or withdrawal without notice. No liability of any kind is to be imposed on the broker herein.





ESTRELLA ASSISTED LIVING AND MEMORY CARE

SWC W. ELLIOT RD. & S. SAN MIGUEL DR. 10240 S. San Miguel Dr., Goodyear, AZ 85338

Project No : 22001

APPROVED 02/17/2023

A R C H I T E C T S

7047 E. Greenway Parkway, Suite 300
Scottsdale, AZ 85254
Office: 602.834.0520