

Land & Investments

SCOTTSDALE, AZ



- Location: Beryl Ave west of 114th Street, Scottsdale
- Size: 51,000 square foot residential lot
- Zoning: Currently one lot with the potential for two lots (29,000 sq ft. and 22,000 sq.ft.)
- <u>Utilities:</u> To Site for one or two lots.
- Price: \$1,500,000
- Comments: Located within the highly desirable Shea Boulevard Corridor, this offering is a rare opportunity to purchase an over 1 acre parcel of vacant land for a custom residential home. For a single lot development, all off-sites are complete including a 50'cul-de-sac and a new block screen wall screening the neighborhood from 114th street. The Property has the ability to be split into two parcels (certain development costs will be associated with that split - call for further details). Property is accessed from Beryl Ave to the southwest. The immediate area has custom homes with sales in the \$3MM-\$6mm range. Site is perfect for Build to Suit or Spec build.

Great Investment Opportunity | Exclusively Available

Insight Land & Investments 7400 E McDonald Dr, Ste 121 Scottsdale, Arizona 85250 602.385.1535

www.insightland.com

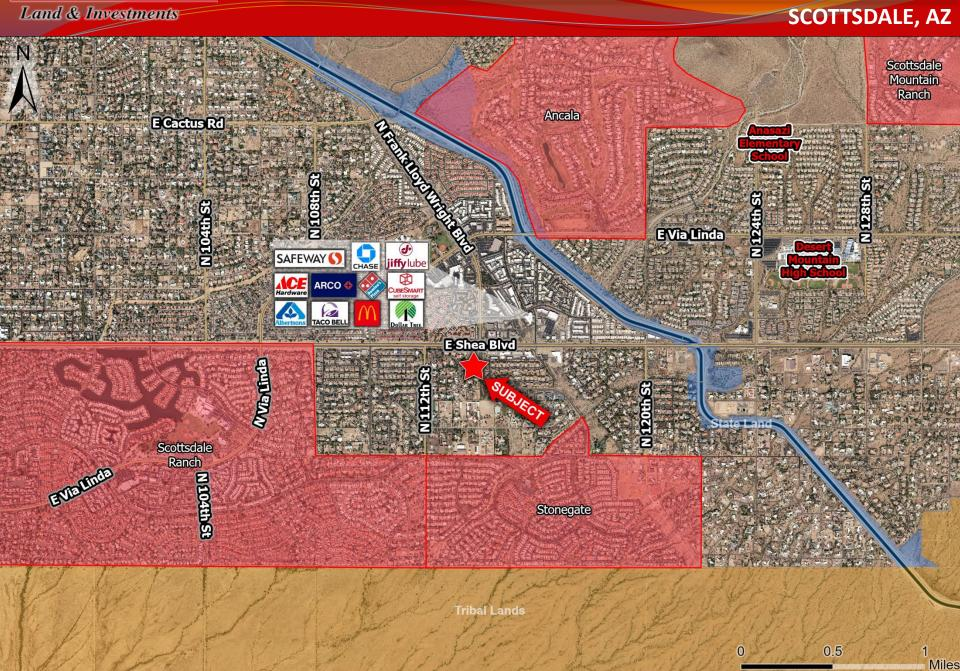
All information furnished regarding property for sale, rental or financing is from sources deemed reliable, but no warranty or representation is made to the accuracy thereof and same is subject to errors, omissions, change of price, rental or other conditions prior to sale, lease or financing or withdrawal without notice. No liability of any kind is to be imposed on the broker herein.

BRIAN STILLMAN

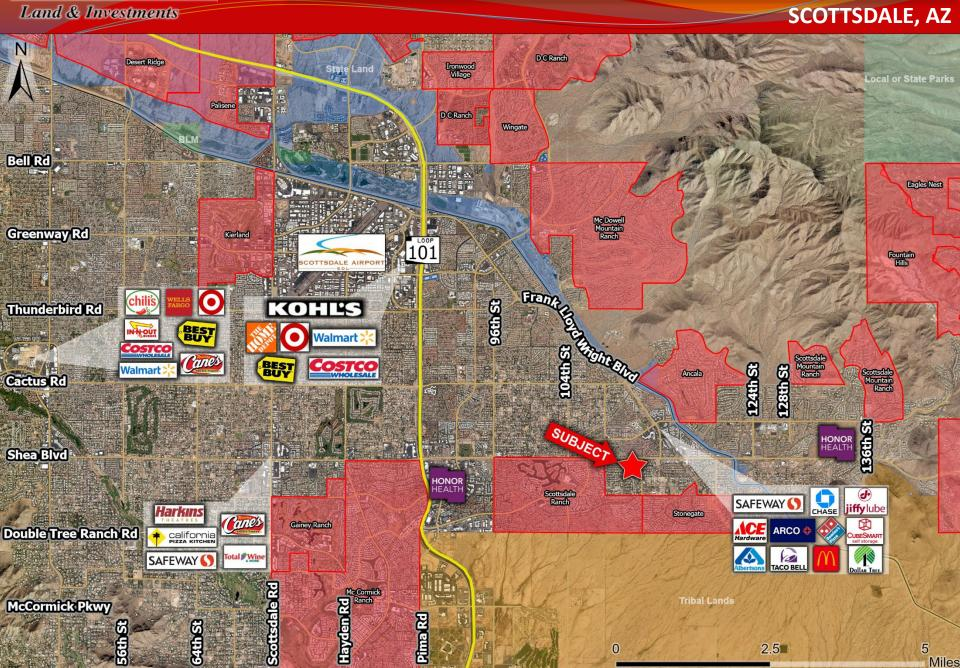
Direct: 602-385-1512 bstillman@insightland.com



SCOTTSDALE, AZ





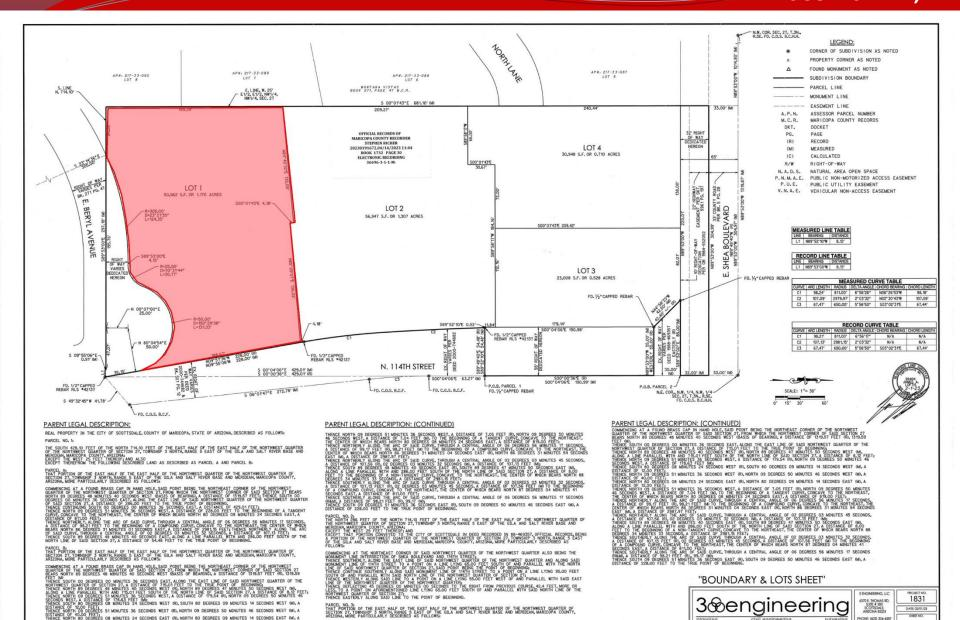






SCOTTSDALE, AZ

FAX: (602) 490-3230



SCOTTSDALE, AZ

